SHD125244 SHD125244P SHD125244N SHD125244D

TECHNICAL DATA DATA SHEET 254, REV. D

HERMETIC POWER SCHOTTKY RECTIFIER

200°C Maximum Operation Temperature

SINGLE / DUAL COMMON CATHODE, COMMON ANODE, DOUBLER

DESCRIPTION: A 100 VOLT, 30 AMP POWER SCHOTTKY RECTIFIER IN A HERMETIC TO-254 PACKAGE.

MAXIMUM RATINGS

ALL RATINGS ARE AT T_C = 25 °C UNLESS OTHERWISE SPECIFIED.

RATING	SYMBOL	MAX.	UNITS
PEAK INVERSE VOLTAGE	PIV	100	Volts
MAXIMUM DC OUTPUT CURRENT (T _C = 100 °C) (SINGLE / DOUBLER)	lo	15	Amps
MAXIMUM DC OUTPUT CURRENT (T _C = 100 °C) (COMMON CATHODE / COMMON ANODE)	I _O	30	Amps
MAXIMUM NON-REPETITIVE FORWARD SURGE CURRENT (t=8.3ms, Sine) (per leg)	I _{FSM}	150	Amps
JUNCTION CAPACITANCE V _R = 5Vdc (per leg)	C _T	500	рF
MAXIMUM THERMAL RESISTANCE (SINGLE)	$R_{ heta JC}$	1.45	°C/W
MAXIMUM THERMAL RESISTANCE	$R_{ heta JC}$	0.72	°C/W
MAXIMUM OPERATING TEMPERATURE RANGE	T _{op/stg}	-65 to +200	°C

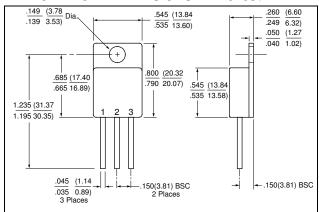
ELECTRICAL CHARACTERISTICS

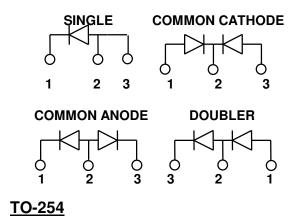
CHARACTERISTIC	SYMBOL	MAX.	UNITS
MAXIMUM FORWARD VOLTAGE DROP (I _F = 15A) (per leg)			
T _J = 25 °C	V_{f}	0.93	Volts
T _J = 125 °C		0.77	
MAXIMUM REVERSE CURRENT (I _r @ PIV) (per leg)		2.25	mA
T _J = 25 °C	l _r	0.35 8.0	
T _J = 125 °C		0.0	

SENSITRON

TECHNICAL DATA DATA SHEET 254, REV. C

MECHANICAL DIMENSIONS: In Inches / mm



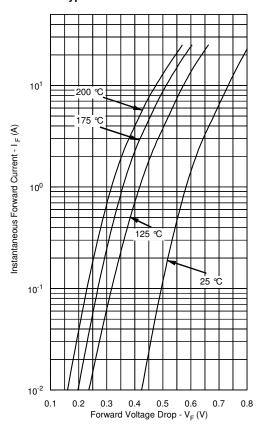


PINOUT TABLE

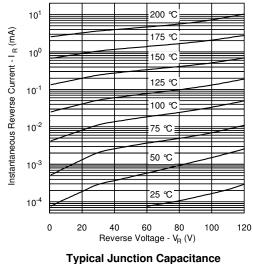
TYPE	PIN 1	PIN 2	PIN 3
SINGLE RECTIFIER	CATHODE	ANODE	ANODE
DUAL RECTIFIER, COMMON CATHODE (P)	ANODE 1	COMMON CATHODE	ANODE 2
DUAL RECTIFIER, COMMON ANODE (N)	CATHODE 1	COMMON ANODE	CATHODE 2
DOUBLER (D)	ANODE	ANODE/CATHODE	CATHODE

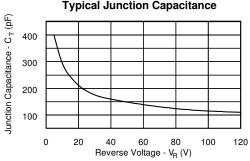
Vf curves shown are for die only.

Typical Forward Characteristics



Typical Reverse Characteristics







TECHNICAL DATA

DISCLAIMER:

- 1- The information given herein, including the specifications and dimensions, is subject to change without prior notice to improve product characteristics. Before ordering, purchasers are advised to contact the Sensitron Semiconductor sales department for the latest version of the datasheet(s).
- 2- In cases where extremely high reliability is required (such as use in nuclear power control, aerospace and aviation, traffic equipment, medical equipment, and safety equipment), safety should be ensured by using semiconductor devices that feature assured safety or by means of users' fail-safe precautions or other arrangement.
- 3- In no event shall Sensitron Semiconductor be liable for any damages that may result from an accident or any other cause during operation of the user's units according to the datasheet(s). Sensitron Semiconductor assumes no responsibility for any intellectual property claims or any other problems that may result from applications of information, products or circuits described in the datasheets.
- 4- In no event shall Sensitron Semiconductor be liable for any failure in a semiconductor device or any secondary damage resulting from use at a value exceeding the absolute maximum rating.
- 5- No license is granted by the datasheet(s) under any patents or other rights of any third party or Sensitron Semiconductor.
- 6- The datasheet(s) may not be reproduced or duplicated, in any form, in whole or part, without the expressed written permission of Sensitron Semiconductor.
- 7- The products (technologies) described in the datasheet(s) are not to be provided to any party whose purpose in their application will hinder maintenance of international peace and safety nor are they to be applied to that purpose by their direct purchasers or any third party. When exporting these products (technologies), the necessary procedures are to be taken in accordance with related laws and regulations.